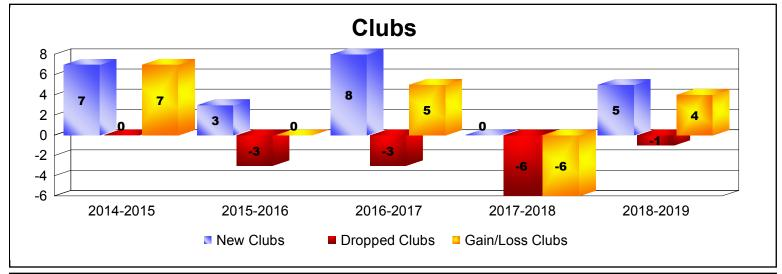
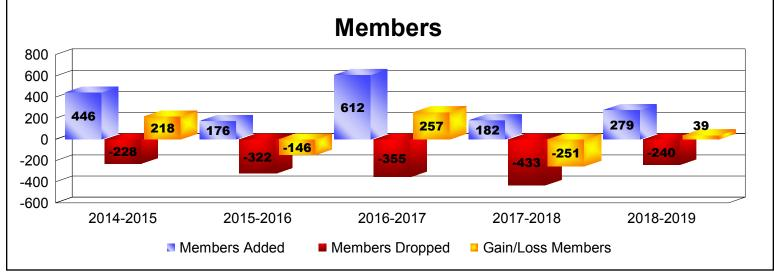
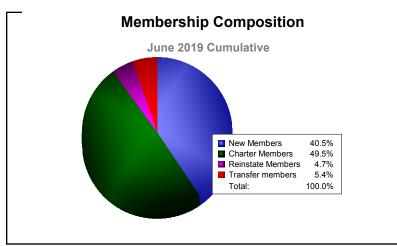
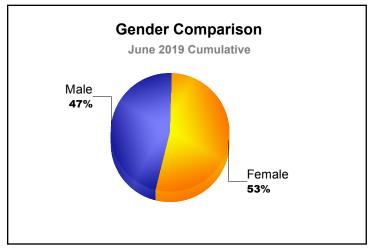
District H 3 As of June 2019 Cumulative

Year	New Clubs	Dropped Clubs	Gain/ Loss Clubs	New Members	Charter Members	Reinstate Members	Transfer Members	Total Member Added	Total Members Dropped	Gain/ Loss Members
2014-2015	7	0	7	224	179	16	27	446	-228	218
2015-2016	3	-3	0	99	68	8	1	176	-322	-146
2016-2017	8	-3	5	425	176	7	4	612	-355	257
2017-2018	0	-6	-6	150	7	12	13	182	-433	-251
2018-2019	5	-1	4	113	138	13	15	279	-240	39
Average	5	-3	2	202	114	11	12	339	-316	23









MBR0065 Page 1 of 1 10/3/2019 3:07:37PM